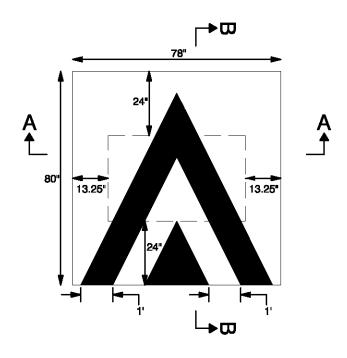
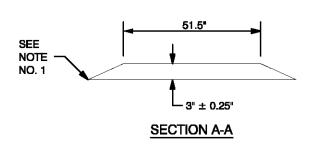
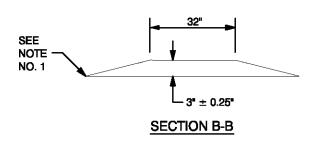
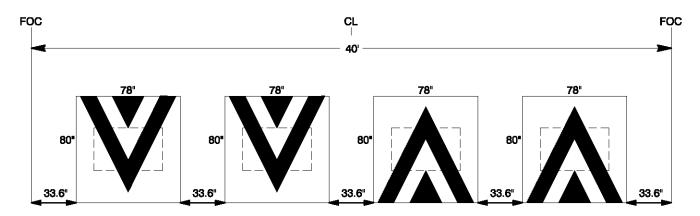
ASPHALT CONCRETE SPEED CUSHION DETAILS







TYPICAL 40' ROAD LAYOUT - CURB TO CURB



NOTES:

- 1. MAXIMUM STEP OF TRANSITION FROM PAVEMENT TO RAMP IS 0.5".
- 2. NUMBER OF SPEED CUSHION MODULES VARY BETWEEN 3 AND 5 BASED ON STREET WIDTH.
- 3. WIDTH BETWEEN SPEED CUSHION MODULES VARY BASED ON STREET WIDTH.